"It's been a year since surgery with Balloon Sinuplasty Technology, and I've felt much better. I have energy to work a full day and to go out at night. It's made a tremendous difference in how I approach my life."

– Sherwin G. Occupation: Allergist Years as a chronic sinusitis sufferer: 3.5

Visit www.BalloonSinuplasty.com or call 1-877-868-NOSE (6673) today. Talk to your doctor about the benefits and risks of Balloon Sinuplasty technology. Your physician will recommend the best approach for you.

Go to www.BalloonSinuplasty.com or call 1-877-868-NOSE (6673) today.

Connect with Balloon Sinuplasty: YouTube.com/RealSinusRelief

You Tube

Balloon Sinuplasty Technology is intended for use by or under the direction of a physician. Balloon Sinuplasty Technology has associated risks, including tissue and mucosal trauma, infection, or possible orbital injury. Consult your physician for a full discussion of risks and benefits to determine whether this procedure is right for you.

054385-160607 © 2016 Acclarent, Inc. All rights reserve



CHRONIC SINUSITIS SUFFERERS:

Sinus Relief is Here.





THE FACTS ABOUT CHRONIC SINUSITIS



— Frontal sinus — Sphenoid sinus — Maxillary sinus

Sinuses are air-filled pockets behind the facial bones surrounding the nose. Each sinus has natural openings through which mucus drains. A sinus that can drain remains ventilated and is less prone to infection. Anything that obstructs that flow may cause a buildup of mucus in the sinuses, which may lead to infection and inflammation of the sinuses.

Sinusitis occurs when the linings of your nose, sinuses and throat become inflamed, possibly from a pre-existing cold or allergies. **Chronic sinusitis** is when this inflammation and the symptoms it causes last three months or more.

Common sinusitis symptoms¹:

- Nasal obstruction or nasal congestion
- Thick and discolored drainage
- Decreased smell or taste
- Facial pressure, discomfort or fullness

Less common sinusitis symptoms¹:

- Headache
- Fatigue
- Bad breath
- Fever
- Upper tooth pain
- Cough
- Ear pressure

WHY CHOOSE BALLOON SINUPLASTY?

Typical treatment for sinusitis begins with medication prescribed by your doctor. However, at least 20% of chronic sinusitis sufferers don't get relief with medication.²⁴ For these patients, a surgical procedure may be recommended.

Balloon Sinuplasty is a minimally invasive procedure that opens sinus passages relieving the pain and pressure associated with chronic sinusitis.⁵

SAFE

More than 500,000 patients have been treated by physicians using Balloon Sinuplasty technology.⁶



While recovery time varies with each patient, recovery is typically fast. In a study of in-office Balloon Sinuplasty, most patients returned to work and normal activity within 2 days.⁵

AVAILABLE IN-OFFICE

Balloon Sinuplasty is now available as a procedure conducted in a doctor's office under local anesthesia, allowing some patients to avoid the hassles of surgery in an operating room.

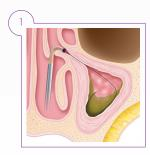
http://care.american-rhinologic.org/adult_sinusitis 6/3/16

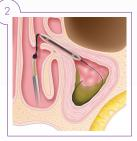
- ² Subramanian H, Schechtman K. A Retrospective Analysis of Treatment Outcomes and Time to Relapse after Intensive Medical Treatment for Chronic Sinusitis. Am J Rhinol. 2002;16(6):303-312.
- ³ Hessler J, Piccirillo J, et al. Clinical outcomes of chronic rhinosinusitis in response to medical therapy: Results of a prospective study. Am J Rhinol. 2007;21(1):10-18.
- ⁴ Lal D, Scianna J, et al. Efficacy of targeted medical therapy in chronic rhinosinusitis, and predictors of failure. Am J Rhinol Allergy. 23,396-400,2009.

⁵ Karanfilov B, Silvers S, Pasha R, Sikand A, Shikani A, Sillers M; for the ORIOS2 study investigators. Office-based balloon sinus dilation: a prospective, multicenter study of 203 patients. *Int Forum Allergy Rhinol.* 2013;3(5):404-411.Epub 2012 Nov 7.

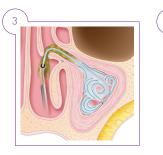
HOW DOES BALLOON SINUPLASTY WORK?

In a Balloon Sinuplasty procedure, inflamed sinuses are opened. This is similar to how doctors open coronary arteries during a balloon angioplasty procedure.



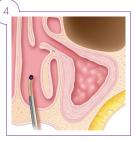


Step 1. A soft, flexibleStep 2. The balloonguidewire is inserted intois advanced over thethe blocked sinus.guidewire and is inflatedto gently expand the sinus



Step 3. Fluid is sprayed into the infected sinus to flush out pus and mucus. Step 4. The system is removed, leaving the sinus open.

After Balloon Sinuplasty, the sinuses remain open, allowing the return of normal sinus drainage and relief of sinus pressure.



opening.